

### Wolfson House



100

-

### Contractor Induction

FO0023 v1.8 Last update: July 2024

## Welcome

Thank you for reading this induction. All information should be read and understood prior to commencing work at King's.If you have any questions, please feel free to contact us at <a href="mailto:Permits@kcl.ac.uk">Permits@kcl.ac.uk</a>.Campus Information:red boarder at the top of the pageAll Sites Information:blue boarder at the top of page

### About Wolfson House

Wolfson House is part of the Guy's Campus. This building is a student halls of residences.

Guy's Campus is a campus of King's College London adjacent to Guy's Hospital and situated close to London Bridge and the Shard, on the South Bank of the River Thames in London. It is home to the Faculty of Life Sciences & Medicine and the Dental Institute.

This is an increasingly fashionable area, with many bars, restaurants, markets and creative businesses.

For further information please visit: <u>https://www.kcl.ac.uk/visit</u>

### **Wolfson House**

### Wolfson House.

49 Weston Street, London SE1 3RB Tel: 020 7188 5764

The Engineering office is located on the ground floor of Doyles House on the Guys Campus.

#### 5

## Wolfson House – Key Contacts

Reception Stamford Street Apartments Tel: 020 7848 4664 Waterloo Gym Tel: 0207 848 4650

Estates & Facilities Maintenance Team Leader (Asset Maintenance Engineering): Tel: 0207 848 6884 Senior Maintenance Technician (Asset Maintenance Engineering): Tel: 0207 848 8469

**Emergency Contact Number:** Tel: 020 7848 2222

**Ask Team (24/7 coverage):** Tel: 020 7848 3456 (email: <u>ask@kcl.ac.uk</u>)



## **Site Information**

#### LIMITED PARKING ON CAMPUS

PAY AND DISPLAY CAR PARK: Weston Street, St Thomas Street and Snowsfield **NCP public car park :** Snowsfield (within 10 minute walk from the campus) **Nearest Rail :** London Bridge **Nearest Tube:** London Bridge (Northern and Jubilee Lines) **Nearest Bus:** Buses stopping in Tooley Street: 47. Buses stopping at London Bridge Station: **21** (24 hour), **43** (24 hour), **48**, **149** (24 hour), **343** (24 hour), **381,N381, 521.** Buses stopping in Borough High Street: **21** (24 hour), **35** (24 hour), **40, 47, 133** (24 hour). A shuttle bus service is available for staff and students (carrying their college ID) wishing to travel between the Guy's and St Thomas' hospital sites, the latter also being within walking distance of Waterloo and the Strand.

The pick-up and drop-off points are: at St Thomas', the lower-ground car park opposite the Florence Nightingale Museum at Guy's Campus, on Great Maze Pond on the lay-by to the Bloomfield Clinic.

#### By boat- commuter river service:

From the east, Woolwich Arsenal - Savoy: get off at London Bridge City Pier.

#### **Bicycle stands:**

The Campus has two secure bike parks available for staff and students with access activated on their university ID card.

Hodgkin Building Secure Bike Park - 24 hours a day, 7 days a week

Nag's Head Yard Secure Bike Park - 07.00-19.00, Monday to Friday (the bike park is locked outside these hours).

### **Emergency Arrangements**

In the event of an Emergency, please contact Security on:

- St Thomas' 020 7188 3397
- Stamford Street Apartments including Waterloo Gym 020 7848 7848

#### **Emergency situations include:**

- Suspicious packages.
- Chemical, biological or radiological spillages
- Discovery or accidental damage of suspect asbestos containing materials

#### Local A&E Hospital:

<u>St Thomas' Hospital (A&E)</u> St Thomas' Hospital (East Wing) Westminster Bridge Road London SE1 7EH

### **Fire Alarm Bell Test**

### Are carried out every Wednesday In Wolfson House Between 09:00am and 12:00am



### **Fire and Evacuation**

The Fire Alarms across all sites are audible sounders.

#### In the event of a fire or alarm please:

- If the fire alarm sounds for more than 30 seconds, Stop work immediately, ensuring the area is left safe for other evacuee's and evacuate.
- Follow the fire action notices that are displayed in prominent places.
- Follow fire exit directional signage to your nearest fire exit.
- Foreman/Supervisors to ensure all personnel have been accounted for.
- When leaving the building, personnel must safely disperse and distance themselves from the immediate area.
- Please return to building's main entrance 30 mins after being evacuated.
- Do not re-enter the building until you're told it is safe by an Evacuation Marshal or Evacuation Controller (wearing a high-vis jacket/vest).
- Always keep fire escape routes clear.
- Never prop a fire door open.
- Fire Safety Systems must not be tampered with or disabled without a valid work permit.

Please ensure you familiarise yourself with the emergency procedures for the building/buildings you may be working in.





Operate nearest fire alarm call point



Leave the building by the nearest available exit

**Fire Action** 



Report to person in charge of assembly point



Do not return to the building until authorised to do so

# Accidents/Incidents

- **ANY** accident resulting in personal injury or damage to property must be reported immediately to a member of the Estates and Facilities team/security.
- You must also inform your university representative straight away, as well as logging the incident thorough your company's own system.
- Your university representative will ensure any incident is recorded on KCL's Accident Management System (AMS).

Accidents including verbal abuse, near misses, unsafe acts and damage to plant or equipment are all examples of what need to be reported.



- Suspected RIDDOR events should be brought to the attention of your employer and KCL as soon as possible via the following: <u>Permits@kcl.ac.uk</u> and <u>safety@kcl.ac.uk</u>
- KCL Health & Safety Services (H&SS) must be informed and will assist with all suspected RIDDOR events.
- Reporting of a RIDDOR event will be agreed and coordinated between H&SS and the Employer/Contractor.

## **Site Safety Rules**

#### Whilst on site, contractors are expected to:

- Behave in a respectful manner towards staff, students and visitors at all times. Any inappropriate dress, language or behaviour (e.g. lewd/aggressive) is not acceptable under any circumstances.
- Contractors are not permitted to access any areas (other than public areas) that are outside their working boundaries. King's College London also reserves the right to remove any operative from its site for breaching these rules or other unacceptable behaviours.
- Sign IN and OUT every day. If you do not, we cannot implement our security and emergency procedures which enables us to ensure your safety.
- If you are required to work "out of hours" signing in/out arrangements must be agreed, in advance with the appropriate Estates and Facilities Office.

#### Information for contractors may be found on the KCL website:

https://www.kcl.ac.uk/aboutkings/orgstructure/ps/estates/contractors





test for defects before use. Use 110v equipment only, suitable for use on a construction site.



Better safe than sorry. Mistakes on construct and sites can cost lives - don't let it be yours. If you need help or further information speak to your supervisor.

## Site Safety Signage

You may see these signs throughout the buildings that King's manage. There are others so please ensure you familiarise yourself with the health and safety signage that you may come across and **ensure that signage is followed at all times**.



# **Work Permits**

#### All contractor or consultant activity is managed by King's ePermit System.

Information and guidance on use of the ePermit System may be found at: <u>https://www.kcl.ac.uk/aboutkings/orgstructure/ps/estates/contractors</u>



#### How to request a permit:

Permit requests may be made in one of the following ways as applicable: -

- 1. If your work requests have been made through a KCL Project Manager, then please liaise through them for the Permit requests.
- 2. Company must be set up on the ePermit system and a Business Profile up to date.
- 3. RAMS must be uploaded to the ePermit system for the planned activity and accepted by an authorised KCL person.
- 4. Once RAMS are approved then a permit request can be made, by the company, via the ePermit system.
- 5. For further information please see the above link:

#### Who to send requests to:

- All Permit Requests must be submitted via the ePermit system.
- If unsure of your King's Client Representative/approval team, then please contact <u>Permits@kcl.ac.uk</u>

Please allow 5 working days' notice to review planned works against known hazards and raise the permit.

#### No such work should commence without authorisation from Estates & Facilities.

### **Sub-Contractors**

If your contract with King's allows the use of subcontractors, the following is required:

- It is the Principal Contractor's responsibility to ensure that all subcontracted personnel have completed a contractor's site induction (this document) within the last 12 months. This should be sent to assurance at <u>Permits@kcl.ac.uk</u>
- All subcontracted personnel must be covered by a valid Permit or Permission To Access which may be issued to the Principal Contractor.
- All risk assessments and method statements must be received from and accepted by the Principal Contractor, to include a counter signatory or cover letter.

Personnel found working on site without having attended an induction and not covered by a valid permit will be suspended from site.

### **Site Security**

#### ACCESS CONTRL

- You may be issued with a Photo ID card on your first day on site working at King's College London.
- Your ID card must always be visible whilst on the estate and kept on your person at ALL times.
- Keys and other means of access will only be issued to contractors where a clear need is identified and confirmed on the issued permit.
- Contractors will be charged for lost keys and any security related works e.g. changing locks etc
- **DO NOT** leave external doors open and unattended.
- **DO NOT** permit anyone to enter behind you.

#### Just because someone has an ID Card does not permit them access. Kindly remind visitors to tap in, and advise Security of any concerns.

#### SECURITY

- At no time may your works structure be permitted to compromise the existing Security without due authorisation from KCL.
- Doors may not be propped open without being monitored.
- Security measures must be agreed before sites are set up.
- Access equipment, materials and tools must be locked and secured when not in use to prevent unauthorised use.
- If you see something suspicious then please advise Security immediately.

## **Training & Competence**

- King's College London is committed to having a fully trained, competent and professional workforce • which as a contractor, includes you.
- Under **NO** circumstances should any task or process that is perceived a risk, be carried out without • suitable controls in place.
- All individuals **MUST** provide proof of their competence for the tasks being undertaken • prior to the commencement of works.
- If you feel your safety is being compromised, that you do not have sufficient information or • training then immediately **STOP** what you are doing and raise the issue with your King's representative.



# Equipment

Do NOT move or disconnect any security devices without prior notification and approval of the Estates & Facilities and Security Departments.

- All tools and equipment used on site must be fit for purpose and meet the relevant legislative requirements.
- Consideration must be given to hazards relating to all tools used on suite and should be covered by a Risk Assessment for its intended use. Control measures must be communicated to employees prior to the work commencing.
- Methods of working equipment not covered by the Risk Assessment should not be used and may result in termination of works.
- Contractors must not borrow King's College London equipment unless they have express permission to do so.
- Equipment/materials may NOT be left in any building (unless approved by Estates & Facilities).
- Hand tools and plant must be 110v and PAT tested.
- Trailing leads must be covered in high visibility tape and suitably fixed to prevent trip hazards.
- Lifting equipment including harnesses must be tested and test certification available on site for review.
- Mobile plant must be suitably maintained and routinely inspected.
- All access equipment (ladders, scaffolding etc.) must be inspected and inspections recorded and held on site for the duration of the works.

#### No noisy works are to be carried out unless prior authorisation has been confirmed.

## **Travel & Driving**

Parking on-site is restricted and should only be arranged through your KCL contact who will arrange parking with the local security.

Parking is limited and cannot be guaranteed.


#### **Driving on campus**

The need to segregate vehicles and pedestrians on site is essential at all times and vehicle/pedestrian routes must always be adhered to.

If there is an unavoidable vehicular operation, that poses a risk to the public (e.g. crossing footpaths) this must be assessed and controlled by using a vehicle banksman, or restricting delivery times etc.

Please also familiarise yourself with any fire routes within your work area.

## **Asbestos Warning**



and the second second in the second s

Having the right information, instruction and braining to work with advertue in a legal requirement. If you work on buildings built or refurbatived before the year 2000, asthesion could be present

places you might not expect. You need to know how to evold the risks and protect yourse end this letted meterief. Find out more at <u>www.nee.cov.id/astreator/indeeponior.nim</u>

- Due to the age and nature of our buildings many of them contain asbestos containing materials (ACMs).
- Request a copy of the asbestos register for the area where you are working.
- Signage may also be present on doorways or panelling to prohibit access due to asbestos contamination.
- Asbestos warning labels are used throughout the estate, however in all cases the Asbestos Register must be consulted prior to commencing work.



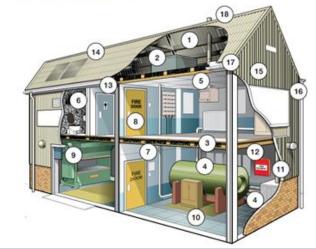
### **Asbestos Information**


### In the event of an unplanned disturbance of suspected (ACM) asbestos containing material

#### **STOP WORK**

- Evacuate all personnel from the immediate area to a suitable waiting area nearby.(E.g., a suitable place to minimise/confine potential contamination, where communication by phone is possible. Avoid populated areas).
- As you leave, close windows, doors etc. only if this is possible without causing further disturbance to the material or delaying evacuation.
- Leave all tools and belongings behind.
- Invoke a "stay put" protocol i.e., do not wander from the waiting area until help.
- arrives and any decontamination process is actioned.
- Immediately report to the manager of the works by phone.

#### Asbestos: Where it hides





# **Drugs, Alcohol & Smoking**

#### **Drugs & Alcohol**

King's College London has a zero tolerance policy towards drugs and alcohol.

- No alcohol or drugs should be taken whilst working, operating machinery; or driving.
- Anyone suspected to be under the influence of any substance will be asked to leave site

You or others should:

- Not use, keep, sell or distribute illegal drugs
- Always inform your King's College London representative if you are taking medicine that may influence your performance
- When in doubt always inform your university representative who may seek medical advice

#### Smoking (including e-cigarettes)

- Smoking is not permitted in any of the university buildings, including any of the roof areas.
- Smoking is only permitted more than 5m away from university buildings.
- Signage will be visible around the campuses.
- E-cigarettes should only be used in the grounds and not buildings. If charged on College premises, like any device that needs to be plugged in, they should only be charged using the appropriate charger and be PAT tested.

# Sustainability

#### **Pollution:**

- Any activities requiring the discharge of water to the drainage system should be identified prior to the commencement of any work and discussed with the King's representative or the Operations Sustainability Manager.
- Any person discovering a spillage that could cause pollution must take immediate action to contain at source, to prevent the spillage from entering drains. Spillages must not be flushed to drains but cleaned up using appropriate spill kit materials.

#### **Conservation of Biodiversity:**

- All trees, hedges, ponds, streams and other wildlife features should be protected from damage during construction works.
- No works to trees should be carried out without prior confirmation that it is not covered by a Tree Preservation Order (TPO).

#### **Sustainability Related Policies:**

King's have an Environmental and Sustainability Policy in addition to a Waste Policy. Each policy and strategy and action plan makes clear King's commitment to sustainability, and we expect the same from Contractors and suppliers.

Additional sustainability policies can be found <u>here</u>, please contact us directly if you have any concerns.

- Sustainability Team: <u>sustainability@kcl.ac.uk</u>
- Sustainability: <u>https://internal.kcl.ac.uk/about/ps/estates/Sustainability/index</u>

### Waste Storage & Disposal

- Every effort should be made to minimise waste and source materials responsibly.
  **REDUCE. REUSE. RECYCLE**
- Contractors are responsible for arranging removal of all waste generated from their works by a registered waste carrier in accordance with duty of care provisions.
- Contractors must **NOT** use University waste bins or skips unless by prior agreement.
- Records including Waste Transfer Notes (or Consignment Notes for hazardous waste) must be kept and provided to the University Contact/Project Manager regularly or upon completion of project works.
- Contractor waste should be reused and recycled where practicable and follow the waste hierarchy included in the Waste and Resources Management Policy.



### **Wolfson House Acknowledgement**

Your Company: ..... Principal Contractor: .....

(Who you work for?)

(Who you are sub-contracted to work for?)

Signing this document confirms that you have read and understood this induction.

First Name (Block Capitals)	Surname (Block Capitals)	Date induction completed	Unique business contact number / e-mail address (Required for Authorised Supervisor / Ione workers)	Employer appointed: <b>Team supervisor</b> / <b>Lone worker</b>	Signature Format: - Handwritten - Digital handwritten - Adobe Time Stamp

A copy of this completed page must be returned to <u>Permits@kcl.ac.uk</u>. Please allow 2 working days for processing. Inductions will be valid for 12 Months.



### Thank you

For more information please contact: <u>Permits@kcl.ac.uk</u>

© 2022 King's College London. All rights reserved